



THE TUFLEX DIFFERENCE

All Lift-All slings meet or exceed OSHA and ASME B30.9 standards and regulations

What is a Tuflex Roundsling?

A *Tuflex* roundsling is an endless synthetic sling made from a skein of polyester yarn covered by a double-wall tubular jacket. The roundsling body can be compared to sling webbing with the tubular jacket face yarns woven without binder yarns. This allows the core yarns to move independently within the jacket.

Tufhide Jacket on EN360 and Larger Slings

The double-wall *Tufhide* jacket (made from bulked nylon fibers) offers better abrasion resistance for our larger capacity *Tuflex* Slings. Additionally, *Tufhide* reduces the heat buildup that can damage other high capacity roundslings when used in a choker hitch.

Features and Benefits

Promotes Safety

- Lightweight to reduce fatigue and strain on riggers.
- Synthetic materials won't cut hands.
- Consistent matched lengths for better multiple sling load control.
- No loss of strength from abrasion to cover.
- Tuff-Tag provides serial numbered identification for traceability.
- Low stretch (about 3% at rated capacity).
- · Reduces sling and load abrasion.
- · Good for low headroom lifts.
- Conforms to shape of load to grip securely.

A WARNING

Follow temperature and chemical information located in the WEB section of this catalog.

- Tubular jacket protects load bearing yarns from UV degradation.
- Red core yarns provide added visual warning of sling damage.
- Color-coding provides positive sling capacity information.

Saves Money

- Double-wall cover for greater sling life.
- The soft cover won't scratch load surface.
- Conforms to shape of the load for reduced load damage.
- The cover is seamless with no sewn edges, preventing rupture which requires removal from service.
- EN360 and larger Tuflex roundslings feature Tufhide wear -resistant nylon jacket for extra sling life.
- Tuff-Tag provides required OSHA information for the life of the sling.

Saves Time

- · Color-coded capacities for quick identification.
- Lightweight and pliable for easy rigging and storage.
- Independent core yarns choke tightly but release easily after use.
- Easy to carry.

Always protect synthetic slings from being cut or damaged by corners, edges and protrusions using protection sufficient for each application.



Refer to Sling Protection section in this catalog.

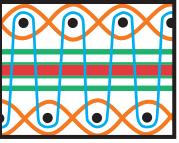


Tuflex™ Roundslings

Construction Comparisons: Sling Webbing versus *Tuflex* Sleeving

Sling Webbing

- Transverse pick yarns inter-relate with binder yarns.
- Woven surface yarns cover each side and carry a portion of the load.
- Strip of longitudinal core yarns bears majority of load.
- Binder yarns secure the surface yarns to web core yarns.
- Red core warning yarns.





Sling Webbing (Side View)

Sling webbing (as graphically demonstrated), has its surface yarns connected from side to side, to not only protect the core yarns but to position all surface and tensile yarns to work together to support the load. Wear or damage to sling webbing face yarns cause an immediate strength loss. This is the reason why sling webbing has red core yarns to visually reveal damage and act as a basis for sling rejection.

Tuflex Sleeving

- Transverse pick yarns position surface yarns and protect core yarns.
- Woven surface yarns protect core yarns, but carry no load.
- Longitudinal core yarns carry 100% of load.
- Red core warning yarns.





Tuflex Sleeve (Side View)

Roundsling construction (as shown above), protects all load carrying core yarns from abrasion with an independent, woven jacket. Replacement is not necessary until the red or white core yarns can be seen through holes in the jacket. When core yarns are visible, the sling must be removed from service. *Tuflex* roundslings provide double-wall protection for extended sling life.

HOW TO ORDER

Ordering Tuflex Polyester Roundslings*

- 1. Specify sling Part Number found in the charts throughout the *Tuflex* section.
- 2. Specify sling length in feet (bearing point to bearing point). Refer to footnotes under *Tuflex* tables for specific sling lengths and tolerances.
- Matched lengths of slings must be specified at time of order.
- Endless and Eye & Eye styles of *Tuflex* are made to a tolerance of ± (1" + 1% of the specified length), and can stretch 3% at rated capacity.
- Braided *Tuflex* length tolerance is ± (2" + 5% of the ordered length w/sling at rest). At it's rated capacity, braided *Tuflex* will stretch approximately 9%.
- * Prior to sling selection and use, please review and understand the HELP section in this catalog.



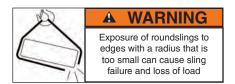
USING TUFLEX ROUNDSLINGS

Protect Sling from Damage

ALWAYS protect roundslings from being cut or damaged by corners, edges and protrusions using protection sufficient for each application.

Do not ignore warning signs of misuse. Cut marks detected during any sling inspection serve as a clear indication that cut protection is needed. Refer to Sling Protection section of our catalog.

Exposure of slings to edges



Edges do not need to be sharp to cause failure of the sling. The following table shows the minimum allowable edge radii suitable for contact with unprotected roundslings. Chamfering or cutting off edges is not an acceptable substitute for fully rounding the edges to the minimum radius. Slings can also be damaged from contact with edges or burrs at the sling connection.

Measure the edge radius. The radius is equal to the distance between points A and B.

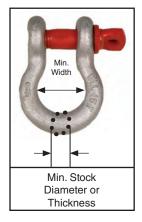
Minimum Edge Radii suitable for contact with unprotected polyester roundslings										
Rated Capacity Vertical (lbs.)	Minimum* Edge Radii (in.)	Sling Width At Load (in.)								
EN30	3/16	1.00								
EN60	1/4	1.38								
EN90	5/16	1.75								
EN120	5/16	1.88								
EN150	3/8	2.00								
EN180	7/16	2.13								
EN240	7/16	2.63								
EN360	1/2	3.25								
EN600	11/16	4.00								
EN800	3/4	4.63								
EN1000	7/8	5.25								

^{*}For further information on minimum edge radii, contact *Lift-All* or see WSTDA-RS-1.

Sling Hardware and Connections

Connection surfaces must be smooth to avoid abrading or cutting slings. Roundslings can be damaged or weakened by excessive compression between the sling and the connection points. Select and use proper connection hardware that conforms to the size requirements listed for choker, vertical, or basket hitches in the charts below.

Contact *Lift-All* (or see WSTDA-RS-1), for information about how to calculate whether a smaller connection size is allowable when tension on a roundsling is less than its capacity.







Minimum hardware dimensions suitable for use
with <i>Tufl</i> ex Roundslings

	Single	Part	Double	Part**
Tuflex Size	Min. Stock Diameter (in.)	Min. Width (in.)	Min. Stock Diameter (in.)	Min. Width (in.)
EN30	7/16	1.00	9/16	1.38
EN60	5/8	1.38	7/8	1.88
EN90	3/4	1.75	1-1/16	2.38
EN120	7/8	1.88	1-1/4	2.50
EN150	1	2.00	1-3/8	2.88
EN180	1-1/8	2.13	1-5/8	3.00
EN240	1-3/16	2.63	1-5/8	3.75
EN360	1-1/2	3.25	2	4.50
EN600	2	4.00	2-3/4	5.63
EN800	2-1/8	4.63	3	6.50
EN1000	2-1/2	5.25	3-1/2	7.38

^{**}For hardware connected to the body of Eye/Eye Tuflex Roundslings, use the double part columns.



DIRECT CONNECT HOOKS

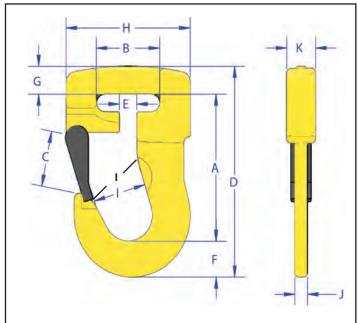
Direct Connect hooks are the quickest and easiest way to add hooks to *Tuflex* roundslings and web slings at your job site. No tools or extra parts are needed.

For *Tuflex* slings, just match the color-coded hook to the same color *Tuflex* sling, and you're ready to go. Rated capacities are the same for both the hook and the *Tuflex* roundsling.



Features and Benefits

- Rugged: The alloy steel hook and latch are forged for superior toughness.
- Color-coded hook matches Tuflex color and capacity.
- Web-Trap design keeps sling in place, ready to use.
- Four hook sizes to match *Tuflex* sizes EN30 (Purple), EN60 (Green), EN90 (Yellow) and EN150 (Red).
- Can be used with 1" and 2" web slings.
- Quick connections with no tools needed.
- Increases the life of the sling by reducing wear at the bearing point.



Part	Part Rated T. (I				Α	В	C	D	Е	F	G	н		J	К	Weight	
No.*	Color	Capacity (lbs.)	Tuflex	Width	Plies	(in.)	(lbs.)										
DCH1	Purple	2,600	EN30	1	1	3.38	1.56	0.91	4.84	0.47	0.81	.67	3.07	1.22	0.70	1.13	1.54
DCH2	Green	5,300	EN60	1	2	4.00	1.75	1.28	5.83	0.75	1.07	.83	3.58	1.57	0.88	1.39	2.65
DCH3	Yellow	8,400	EN90	2	1 & 2	4.63	2.13	1.40	6.89	0.83	1.26	.98	4.45	1.97	1.00	1.76	4.85
DCH4	Red	13,200	EN150	_	_	5.75	2.34	1.83	8.78	1.63	1.60	1.42	5.21	2.34	1.23	2.21	9.90

^{*}Add 'L' to end of part number to order a latch with the hook.



TUFLEX ENDLESS ROUNDSLINGS

Tuflex Endless
The Most Versatile Tuflex Roundsling

Features and Benefits

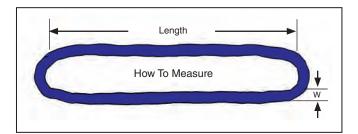
Maintains all the basic *Tuflex* features plus...

Promotes Safety

 Load stability and balance can be achieved by spreading sling legs.

Saves Money

- · Wear points can be shifted to extend sling life.
- · The most flexible style of sling.





			TU	FLEX I	ENDLE	SS RC	UNDS	SLING	S		
				Rated Ca	pacity* (lbs.)		Αį	proximate I	Vleasureme	ents	
			Vertical	Choker	Basket @ 90°	Basket @ 45°					
Part Number	Colo	r		\bigcirc			Minimum Length (ft.)	Weight (lbs. / ft.)	Body Diameter Relaxed (in.)	Body Width at Load (W) (in.)	Minimum Hardware Dia.** (in.)
EN30	Purple		2,600	2,100	5,200	3,600	1.50	.2	0.63	1.00	0.44
EN60	Green		5,300	4,200	10,600	7,400	1.50	.3	0.88	1.38	0.63
EN90	Yellow		8,400	6,700	16,800	11,800	3.00	.5	1.13	1.75	0.75
EN120	Tan		10,600	8,500	21,200	14,000	3.00	.6	1.13	1.88	0.88
EN150	Red		13,200	10,600	26,400	18,000	3.00	.8	1.38	2.00	1.00
EN180	White		16,800	13,400	33,600	23,000	3.00	.9	1.38	2.13	1.13
EN240	Blue		21,200	17,000	42,400	29,000	3.00	1.3	1.75	2.63	1.19
EN360	Gray		31,000	24,800	62,000	43,000	3.00	1.7	2.25	3.25	1.50
EN600	Brown		53,000	42,400	106,000	74,000	8.00	2.8	2.75	4.00	2.00
EN800	Olive		66,000	52,800	132,000	93,000	8.00	3.4	3.13	4.63	2.13
EN1000	Black		90,000	72,000	180,000	127,000	8.00	4.3	3.63	5.25	2.50

^{**} This is the minimum recommended diameter for the connection hardware to be used for a vertical hitch.

* WARNING



TUFLEX EYE AND EYE

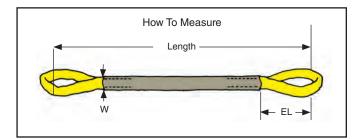
A More Rugged and Durable Tuflex Roundsling

The Eye and Eye Advantage

An additional jacket of texturized and abrasion resistant nylon covers the *Tuflex* body forming two color-coded lifting eyes.

Maintains all the basic *Tuflex* features plus ...

Saves money by extending sling life in abrasive environments.





			TUF	LEX E	OUND	SLING	GS				
				Rated Cap	acity (lbs.)*			А	pproximate	Measureme	nts
			Vertical	Choker	Basket @ 90°	Basket @ 45°			Body	Standard	
Part Number	Eye Color Purple				Ü		Minimum Length ⁺	Weight (lbs./ft.) (ft.)	Width at Load (W) (in.)	Eye Length* (EL) (in.)	Minimum Hardware Dia** (in.)
EE30	Purple		2,600	2,100	5,200	3,600	4	0.25	2.25	10	0.44
EE60	Green		5,300	4,200	10,600	7,400	4	0.36	2.50	10	0.63
EE90	Yellow		8,400	6,700	16,800	11,800	4	0.50	2.50	12	0.75
EE120	Tan		10,600	8,500	21,200	14,000	5	0.60	3.50	12	0.88
EE150	Red		13,200	10,600	26,400	18,000	5	0.84	3.50	14	1.00
EE180	White		16,800	13.400	33,600	23,000	7	0.96	3.50	16	1.13
EE240	Blue		21,200	17,000	42,400	29,000	7	1.50	3.50	16	1.19
EE360	Gray		31,000	24,800	62,000	43,000	7	1.80	6.00	20	1.50
EE600	Brown		53,000	42,400	106,000	74,000	8	2.70	7.00	24	2.00
EE800	Olive		66,000	52,800	132,000	93,300	10	3.30	8.00	30	2.13
EE1000	Black		90,000	72,000	180,000	127,000	12	4.40	9.00	36	2.50

^{**} This is the minimum recommended diameter for the connection hardware to be used for a vertical hitch.

^{*} Shorter lengths available using reduced eye lengths.



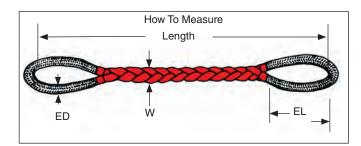


BRAIDED TUFLEX ROUNDSLINGS

For multi-part heavy lifting, braided *Tuflex* roundslings offer you additional security.

Redundant Safety

Tuflex braids are made from three (6-Part), or four (8-Part) individual *Tuflex* roundslings. Should one of these component slings be damaged while in use, the remaining undamaged slings will be able to assist in safely returning the load to the ground.



Features and Benefits

Maintains all the basic Tuflex features plus ...

Promotes Safety

- Braided construction offers engineered safety.
- · Lightweight and more flexible than chain slings.

Saves Money

- Large capacity slings are generally purchased for one major lift, then rarely used again. Braided *Tuflex* can be disassembled into component slings for general purpose lifting.
- Braided Tuflex roundslings can be returned to Lift-All for disassembly, inspection, and re-tagging as individual slings.

Saves Time

Easy to transport and hook-up.

	6-PART FLAT BRAID (B6E)											
			Rated	I Capacity	(lbs.)*			Δ	pproxima	te Measurem	ents	
			Vertical	Choker	Basket			Standard				
			\bigcirc		\bigcirc			Eye	Width		Eye	Minimum
			E		WW	Minimum		Length	at Load	Thickness	Diameter	Hardware
Part						Length+	Weight	(EL)	(W)	at Load	(ED)	Dia.**
Number	Colo	r		Say		(ft.)	(lbs./ft.)	(in.)	(in.)	(in.)	(in.)	(in.)
B6E30	Purple		6,700	5,300	13,400	4.50	0.8	15	3.25	0.75	1.75	0.63
B6E60	Green		13,500	10,800	27,000	5.00	1.2	15	3.75	1.13	2.00	1.00
B6E90	Yellow		21,400	17,100	42,800	5.50	1.6	15	4.25	1.25	2.00	1.25
B6E120	Tan		27,000	21,600	54,000	5.50	2.0	15	4.50	1.31	2.25	1.38
B6E150	Red		33,600	26,800	67,200	6.50	2.7	20	5.25	1.75	2.50	1.50
B6E180	White		42,800	34,200	85,600	7.00	3.2	20	5.50	2.00	2.75	1.75
B6E240	Blue		54,000	43,200	108,000	9.00	4.4	20	6.63	2.25	3.50	1.75
B6E360	Gray		79,000	63,200	158,000	9.50	6.5	30	8.25	2.50	4.25	2.50
B6E600	Brown		135,100	108,000	270,200	10.50	9.7	30	11.00	2.75	5.00	3.00
B6E800	Olive		168,300	134,600	336,600	13.00	12.0	30	12.00	4.00	5.25	3.50
B6E1000	Black		229,500	183,600	459,000	14.50	15.6	31	13.50	4.50	5.75	4.00

^{**} This is the minimum recommended diameter for the connection hardware to be used for a vertical hitch.

^{*} Shorter lengths available using reduced eye lengths.





BRAIDED TUFLEX ROUNDSLINGS



Order Information

Ordering length should be based on the sling at rest. Braided *Tuflex* length tolerance is \pm (2" + 5% of the ordered length), with the sling at rest. At it's rated capacity, braided *Tuflex* will stretch approximately 9%.



Refer to Sling Protection section in this catalog.

	8-PART ROUND BRAID (B8E)											
			Rated	Capacity	(lbs.)*			А	pproxima	te Measurem	ents	
			Vertical	Choker	Basket							
Part Number	umber Color					Minimum Length ⁺ (ft.)	Weight (lbs./ft.)	Standard Eye Length (EL) (in.)	Width at Load (W) (in.)	Thickness at Load (in.)	Eye Diameter (ED) (in.)	Minimum Hardware Dia. ** (in.)
B8E30	Purple		8,800	7,100	17,600	4.50	1.1	15	3.50	1.00	1.75	0.75
B8E60	Green		18,000	14,400	36,000	5.00	1.5	15	4.00	1.38	2.00	1.13
B8E90	Yellow		28,500	22,800	57,000	5.50	2.2	15	4.75	1.63	2.50	1.50
B8E120	Tan		36,000	28,800	72,000	5.50	2.6	15	5.00	1.75	2.50	1.50
B8E150	Red		44,900	35,900	89,800	6.50	3.6	20	6.00	2.13	2.75	1.75
B8E180	White		57,100	45,600	114,200	7.00	4.1	20	6.25	2.50	3.25	2.00
B8E240	Blue		72,000	57,600	144,000	9.00	5.6	20	7.50	2.75	3.75	2.00
B8E360	Gray		105,400	84,300	210,800	9.50	8.3	30	9.50	3.25	4.50	2.50
B8E600	Brown		180,200	144,100	360,400	10.50	12.0	30	13.00	3.75	5.50	3.50
B8E800	Olive		224,400	179,500	448,800	13.00	16.0	30	13.50	4.50	6.00	4.00
B8E1000	Black		306,000	244,000	612,000	14.50	20.0	31	15.75	5.25	6.50	4.75

^{**} This is the minimum recommended diameter for the connection hardware to be used for a vertical hitch.

★ WARNING

^{*} Shorter lengths available using reduced eye lengths.



TUFLEX BRIDLE SLINGS

Features and Benefits

Promotes Safety

- Bridle slings provide better load control and balance.
- Use of hardware prevents cutting and abrasion of sling at bearing points.

Saves Money

 Reduces damage by protecting load between pick-up point and crane hook.

Saves Time

- Lightweight and pliable for easy rigging and storage.
- Sling hooks quickly connect to loads having hoist rings or eye bolts.

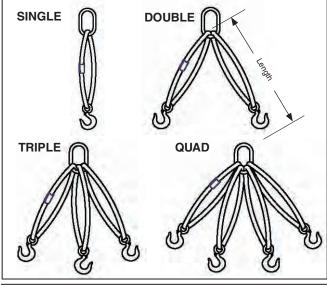
Н	ΟW	to	0	rder	•
	UVV	w	•	ıucı	

Specify:

- 1. Number of legs:
 - S (Single), D (Double), T (Triple), Q (Quad)
- 2. Master Link: O (Oblong)
- 3. Bottom Attachments: S (Sling Hook), O (Oblong)
- 4. Tuflex Code: EN30, EN90, etc.
- Length of Assembly Feet (Bearing point to bearing point)

Example:

DOSEN90 X 10' is a double leg bridle, with an oblong master link at the top, and sling hooks on each leg of the Tuflex EN90. Overall assembly length is 10-ft.



*Find hardware dimensions in Hardware section of this catalog. Use sling leg calculator to determine length @ www.lift-all.com

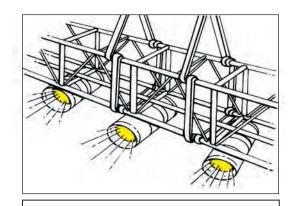
	т "	Rate	ed Capacity ((lbs.)	Har	dware*
LEGS	Tuflex Size	Vertical	Choker	Basket	Hook	Masterlink Stock Dia. (in.)
	EN30	2,600	2,100	5,200	2TA	1/2
	EN60	5,300	4,200	10,600	4.5TA	3/4
	EN90	8,400	6,700	16,800	7TA	3/4
	EN120	10,600	8,500	21,200	11TA	1
ᄤ	EN150	13,200	10,600	26,400	11TA	1
SINGLE	EN180	16,800	13,400	33,600	15TA	1-1/4
	EN240	21,200	17,000	42,400	22TA	1-1/4
0,	EN360	31,000	24,800	62,000	20TC	1-1/2
	EN600	53,000	42,400	106,000	30TC	2
	EN800	66,000	52,800	132,000	40TC	2-1/4
	EN1000	90,000	72,000	180,000	n/a	2-1/2

						_	
	T. 61			ALL Legs @		Har	dware*
LEGS	Tuflex Size	One Leg @ 90°	60°	45°	30°	Hook	Masterlink Stock Dia. (in.)
	EN30	2,600	4,500	3,600	2,600	2TA	1/2
	EN60	5,300	9,100	7,400	5,300	4.5TA	3/4
	EN90	8,400	14,500	11,800	8,400	7TA	1
ш	EN120	10,600	18,300	14,900	10,600	11TA	1-1/4
	EN150	13,200	22,800	18,600	13,200	11TA	1-1/4
	EN180	16,800	29,100	23,700	16,800	15TA	1-1/2
OOUBLE	EN240	21,200	36,700	29,900	21,200	22TA	1-1/2
	EN360	31,000	53,700	43,800	31,000	20TC	2
	EN600	53,000	91,800	74,900	53,000	30TC	2-1/2
	EN800	66,000	114,300	93,300	66,000	40TC	3
	EN1000	90,000	155,800	127,200	90,000	n/a	3-1/4
	EN30	2,600	6,700	5,500	3,900	2TA	3/4
	EN60	5,300	13,700	11,200	7,900	4.5TA	1
	EN90	8,400	21,800	17,800	12,600	7TA	1-1/4
l [EN120	10,600	27,500	22,400	15,900	11TA	1-1/2
rRIPLE	EN150	13,200	34,200	27,900	19,800	11TA	1-1/2
₫ [EN180	16,800	43,600	35,600	25,200	15TA	1-3/4
🖺	EN240	21,200	55,000	44,900	31,800	22TA	2
'	EN360	31,000	80,500	65,700	46,500	20TC	2-1/4
	EN600	53,000	137,600	112,400	75,900	30TC	2-3/4
	EN800	66,000	171,400	139,900	99,000	40TC	3-1/2
	EN1000	90,000	233,800	190,800	135,000	n/a	4-1/4
	EN30	2,600	9,000	7,300	5,200	2TA	3/4
	EN60	5,300	18,300	14,900	10,600	4.5TA	1-1/4
	EN90	8,400	29,100	23,700	16,800	7TA	1-1/2
	EN120	10,600	36,700	29,900	21,200	11TA	1-1/2
٥	EN150	13,200	45,700	37,300	26,400	11TA	1-3/4
UAD	EN180	16,800	58,200	47,500	33,600	15TA	2
Ø	EN240	21,200	73,400	59,900	42,400	22TA	2-1/4
	EN360	31,000	107,300	87,600	62,000	20TC	2-3/4
	EN600	53,000	183,600	149,900	106,000	30TC	3-1/2
	EN800	66,000	228,600	186,600	132,000	40TC	4-1/4
	EN1000	90,000	311,700	254,500	180,000	n/a	4-3/4



Steelflex[™] Roundslings





400°F Temperature Rating
NO Wire Rope Backup Needed
Core Inspection Window Standard

Designed for suspension applications

With safety being of the utmost importance in overhead suspension, *Lift-All's Steelflex* roundslings combine flexibility, strength and heat resistance (400°F) with the soft feel of fabric to meet your most demanding suspension requirements.

Steelflex roundslings feature steel galvanized aircraft cable wound in an endless configuration. This wire core is encased in a black double-wall, polyester jacket. A unique inspection window allows for easy inspection of the core for broken wires and corrosion. The result is a highly flexible, easy to use sling that complies with all of the current rigging codes. Stretch at rated capacity is approximately 1%.

Features and Benefits

- No backup rigging required.
- Window allows complete core inspection.

	Rated	Rated Capacity (lbs.)									
Part Numbers	Vertical	Choker	Basket	Minimum Hardware Dia. (in.)							
GACEN40X18IN	3,600	3,000	7,200	5/8							
GACEN40X2	3,000	3,000	7,200	3/0							
GACEN60CX18IN											
GACEN60CX2											
GACEN60X3											
GACEN60X4											
GACEN60X5											
GACEN60X6	5,300	4,200	10,600	5/8							
GACEN60X7	3,300	4,200	10,000	3/0							
GACEN60X8											
GACEN60X9											
GACEN60X10											
GACEN60X11											
GACEN60X12											

Note: Maximum length for Steelflex is 12-ft.

- Superior flexibility makes rigging easy.
- · Conforms to load to grip securely.
- Fewer SKU's to inventory.
- Superior cut resistance.
- Black cover for stage rigging applications.



Inspection Window

Tuflex™ Roundslings



POLYESTER STAGE SLINGS

These lightweight roundslings are ideal for easy and inconspicuous suspension of stage sound and lighting equipment. Black sleeve material helps sling blend into the surroundings. *Lift-All* stage slings include the *Tuflex* features and benefits except that the color coding of the slings is achieved by using a color-coded identification tag. Double-wall sleeve material is standard.



Part Number	Rated Capacity (lbs.)*				Approximate Measurements			
	Vertical	Choker	Basket	Minimum Length (ft.)	Weight (lbs. / ft.)	Body Diameter Relaxed (in.)	Width at Load (in.)	Minimum Hardware Diameter (in.)
BSEN30	2,600	2,100	5,200	1-1/2	.2	5/8	1-1/8	7/16
BSEN60	5,300	4,200	10,600	1-1/2	.3	7/8	1-1/2	5/8
BSEN90	8,400	6,700	16,800	3	.4	1-1/8	1-7/8	3/4

TUFLEX WIDE-LIFT

Wide Load Support and Balance

Tuflex wide-lift slings distribute the load over a wide area and offer better balance of larger loads - whether heavy or light.

Features and Benefits

Maintains all the basic Tuflex features plus ...

Promotes Safety

 Wide body distributes load over wide area and offers improved stability.

Saves Money

- Bearing point of eyes can be shifted to prolong sling life.
- Custom sizes available to fit your needs.

Saves Time

- Standard eye length is 12", making hook-up easy and fast.
- Standard body width is 12", making load balancing easier.

Note:

Wide-lift slings should only be used in basket hitch.

Consult *Lift-All* for special requirements.



Code	Color of Eyes		Vertical Basket Hitch Rated Capacity* (lbs.)		
WL30	Purple		5,200		
WL60	Green		10,600		
WL90	Yellow		16,800		
WL120	Tan		21,200		



KeyFlex™ Aramid Roundslings

YOUR KEY TO LIFTING HEAVY LOADS USING THE LIGHTEST, MOST FLEXIBLE SLING AVAILABLE!

KeyFlex roundslings share most of the benefits of standard *Tuflex* roundslings.

Promote Safety

- Synthetic materials won't cut hands.
- Consistent matched lengths for better multiple sling control.
- Added security of a double-walled jacket.
- Tuff-Tag provides serial numbered identification for traceability.
- Conforms to shape of load to grip securely.
- Tubular jacket protects load bearing yarns from UV degradation.
- Core yarns provide visual warning of sling damage.
 KeyFlex orange jacket, Technora gold core yarns.
- Endless style promotes load stability by spreading sling legs.

Inspection Criteria

Remove from service when:

- Cuts to sling cover expose gold core yarns.
- Holes, tears, snags or abrasion expose gold core yarns.
- The sling shows signs of melting, charring or chemical damage.
- Capacity tag is illegible or missing.
- Other visible damage that causes doubt as to strength of the sling.

Environmental Considerations

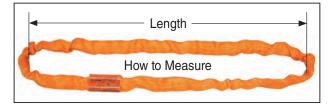
- CHEMICAL: Do not use in a chemical environment without first contacting Lift-All. Please provide specific chemical, concentration, temperature and time factors.
- TEMPERATURE: KeyFlex are approved for use up to 350°F.

Saves Time

 Independent core yarns choke tightly, but release easily after use.

Saves Money

- Double wall cover for greater sling life.
- Soft cover won't scratch load surface.
- Conforms to shape of load to reduce load damage.
- Seamless with no sewn edges, preventing rupture which requires removal from service.
- Tufhide wear resistant nylon jacket for extra sling life standard on KEN60K and larger sizes.
- Tuff-Tag provides required OSHA information for life of the sling.
- · Wear points can be shifted to extend sling life.
- Endless version is the most versatile style of sling.
- KeyFlex roundslings with damaged covers may be returned to our factory for inspection and possible repair and proof test.



Ordering Information

Specify the sling code and length in feet, (bearing point to bearing point).

KeyFlex slings are made to a tolerance of \pm 1"+1% of the specified length, and can stretch 1% at rated capacity.

Notes:

- 1. Matched lengths of slings must be specified at time of order.
- 2. Available in endless style only.



Always protect Roundslings from corners, edges, or protrusions. Refer to the Sling Protection section of this catalog to choose the right protection product for your lift.

KeyFlex™ Aramid Roundslings



THE STRONGEST AND LIGHTEST SLINGS IN THE WORLD

Keyflex roundslings are light and flexible to help prevent work-related injuries

Per comparable capacities, KeyFlex roundslings are on average:

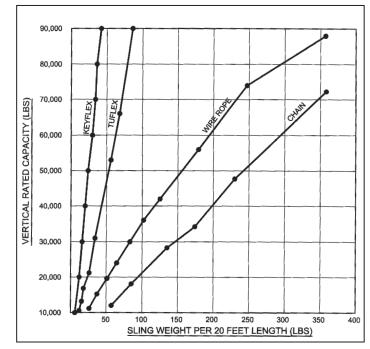
- 53% lighter than Tuflex Roundslings,
- 82% lighter than Wire Rope Slings,
- 89% lighter than G80 Chain Slings

The chart at the right plots the weights of 20-ft. long slings at various capacities: Sling Type Vert. Rating Weight **KeyFlex** 90,000 lbs. 42 lbs. Tuflex 90,000 lbs. 86 lbs.

Wire Rope 88,000 lbs. 357 lbs. Chain 72,300 lbs. 358 lbs.

KeyFlex Benefits:

- · Lowest weight per capacity reduces risk of injury to riggers.
- 1% stretch at rated capacity reduces abrasion and allows for better load control.
- Great for low headroom situations.
- Aramid load yarns allow sling use up to 350°F versus 200°F for other synthetics.
- Lightweight and compact size promotes speedier rigging, transport and storage when compared to any other type of sling.



KeyFlex Capacities and Measurements									
Rated Capacity (lbs.)						Approximate Measurements			
Part Number	Vertical	Choker	Basket @ 90°	Basket @ 45°	Minimum Length (ft.)	Weight (lbs. / ft.)	Body Diameter Relaxed (in.)	Width at Load (in.)	Minimum Hardware Diameter (in.)
KEN10K	10,000	8,000	20,000	14,100	3	.3	1.00	1.56	0.69
KEN15K	15,000	12,000	30,000	21,000	3	.5	1.13	1.75	0.88
KEN20K	20,000	16,000	40,000	28,000	3	.6	1.25	2.00	1.06
KEN25K	25,000	20,000	50,000	35,000	3	.7	1.25	2.13	1.25
KEN30K	30,000	24,000	60,000	42,000	3	.8	1.38	2.13	1.44
KEN40K	40,000	32,000	80,000	56,000	3	1.0	1.75	2.75	1.50
KEN50K	50,000	40,000	100,000	70,000	5	1.3	1.88	2.88	1.75
KEN60K	60,000	48,000	120,000	84,000	5	1.7	2.00	3.13	2.00
KEN70K	70,000	56,000	140,000	98,000	8	1.9	2.13	3.25	2.19
KEN80K	80,000	64,000	160,000	113,000	8	2.1	2.25	3.50	2.38
KEN90K	90,000	72,000	180,000	127,000	8	2.4	2.50	3.88	2.38
KEN100K	100,000	80,000	200,000	141,000	8	2.6	2.75	4.25	2.50
KEN125K	125,000	100,000	250,000	176,000	8	3.0	3.00	4.88	2.63
KEN150K	150,000	120,000	300,000	210,000	8	3.5	3.25	5.25	2.88
KEN175K	175,000	140,000	350,000	240,000	8	4.8	3.50	5.75	3.13
KEN200K	200,000	160,000	400,000	280,000	8	5.3	3.75	6.13	3.38




KeyFlex™ Aramid Roundslings

KEYFLEX ULTRA™ ROUNDSLINGS

THE HIGHER CAPACITY KEYFLEX ROUNDSLINGS

Your best solution for high capacity, low weight slings.

- High Capacities: Up to 1/2 million pounds in a vertical hitch, or 1 million pounds in a basket hitch.
- Rugged Construction: Our best 4-Ply Tufhide nylon jacket covers three individual Keyflex roundslings with Technora° core.
- High Value: You get the Lift-All quality you expect which exceeds industry standards at a competitive price.
- Extra Utility: The three component core slings may be removed for individual use.
- Repairable: The cover can be replaced with a new cover.hree





Lightweight: *Keyflex Ultra* is 1/8 the weight of comparable capacity wire rope slings. This makes it easier to handle, and safer for workers to use.

	Rated Capacity (lbs.)						
Part Number	Vertical	Choker	Basket @ 90°	Basket @ 45°			
KEN3P200	200,000	160,000	400,000	280,000			
KEN3P250	250,000	200,000	500,000	350,000			
KEN3P300	300,000	240,000	600,000	420,000			
KEN3P400	400,000	320,000	800,000	560,000			
KEN3P500	500,000	400,000	1,000,000	700,000			

Available in lengths up to 79 feet

Part Number	Component Sling Size	Minimum Sling Length (ft.)	Weight Per Foot (lbs.)	Body Diameter Relaxed (in.)	Width at Load (in.)	Minimum Edge Contact Radius	Minimum Hardware Diameter
KEN3P200	KEN80K	10	6.9	3.88	6.25	1.13	3.25
KEN3P250	KEN100K	12	8.6	4.75	7.75	1.25	3.25
KEN3P300	KEN125K	14	9.9	5.50	9.00	1.25	3.50
KEN3P400	KEN150K	15	15.8	6.00	10.50	1.50	4.25
KEN3P500	KEN200K	17	17.5	6.75	11.00	1.63	4.63

Roundslings




INSPECTION CRITERIA FOR TUFLEX / KEYFLEX

The following photos illustrate some of the damage that occurs and indicates the sling must be taken out of service. For inspection frequency requirements, see the HELP section in this catalog.


CUTS TO THE COVER

WHAT TO LOOK FOR: Broken fibers of equal length indicate that the sling has been cut. When core yarns are exposed, the damage to the yarns cannot be determined. Therefore, the sling must be taken out of service.

TO PREVENT: Always protect synthetic slings from being cut by using cut protection. See Sling Protection section in this catalog.







HOLES, SNAGS, or PULLS

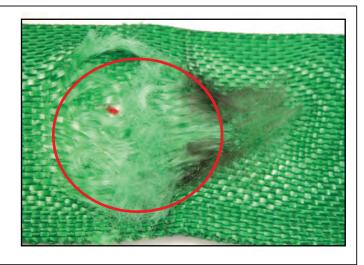
WHAT TO LOOK FOR: Punctures or areas where fibers stand out from the rest of the sling surface. Inspect sling and remove from service if core yarn is exposed.

TO PREVENT: Avoid sling contact with protrusions, both during lifts and while transporting or storing. See Sling Protection section in this catalog.

ABRASION

WHAT TO LOOK FOR: Areas of the sling that look and feel fuzzy indicate that the fibers have been broken by contact and movement against a rough surface. Affected areas are usually discolored. Inspect sling and remove from service if core yarn is exposed.

TO PREVENT: Never drag slings along the ground. Never pull slings from under loads that are resting on the sling. Use wear protection between slings and rough surface loads. See Sling Protection section in this catalog.






INSPECTION CRITERIA FOR TUFLEX / KEYFLEX

HEAT / CHEMICAL DAMAGE

WHAT TO LOOK FOR: Melted or charred fibers anywhere along the sling. Heat and chemical damage look similar and can damage sling fibers, compromising the sling's strength. Look for discoloration and/or fibers that have been fused together and may feel hard or crunchy. Slings showing heat or chemical damage must be removed from service.

TO PREVENT: Never use *Tuflex* roundslings where they can be exposed to temperatures in excess of 200°F, or around chemicals without confirming that the sling material is compatible with the chemicals being used. For elevated temperatures up to 350°F, use *KeyFlex* roundslings.





ILLEGIBLE OR MISSING TAGS

WHAT TO LOOK FOR: The information provided on the sling tag is important for knowing what sling to use and how it will function. If you cannot find or read all of the information on a sling tag, the sling must be taken out of service.

TO PREVENT: Never set loads down on top of slings or pull slings from beneath loads if there is any resistance. Load edges should never contact sling tags during the lift. Avoid paint or chemical contact with tags.

KNOTS

WHATTO LOOK FOR: Knots compromise the strength of slings by not allowing all fibers to contribute to the lift as designed. Knots are rather obvious problems as shown here.

TO PREVENT: Never tie knots in slings.



Cuts to the cover NOT exposing internal core yarns. The double-walled jacket protects the inner core yarns from damage. If the damage appears only to the outer jacket and does not expose the inner core yarns, the sling may remain in service (except chemical or heat damage). The sling may also be returned to *Lift-All* for inspection and repair to the jacket.

TO PREVENT: Use wear protections between the sling and all edges that come in contact with the sling.